TRANSMITTER FOR DENSITY AND CONCENTRATION DT300 SERIES

- Accuracy ± 0.0004 g/cm3 (± 0.1 °Brix)
- Range 0 g/cm3 10 g/cm3
- Multifunction rotary display LCD;
- Two-wire loop powered;
- Several different wetted materials;
- Single integrated unit, without moving parts;
- Factory calibration and self-calibration;
- Process recalibration without standardized reference, laboratory calibration and process interruption
- Self diagnostics;
- Explosion proof and intrinsically safe;
- Totally digital; including sensor, electronics, and communication;
- Configurable via local adjustment (FOUNDATION[™] fieldbus and PROFIBUS PA);
- Easy firmware upgrade for FOUNDATION™ fieldbus and PROFIBUS PA.



Density and Concentration

DT300 Series

The DT300 Intelligent Density Transmitter is an instrument developed for the continuous, online measurement of liquid density and concentration, directly in the industrial process.





- Accuracy ±0.0004 g/cm³ (±0.1 °Brix);
- Temperature compensation;
- Range 0 g/cm³ 10 g/cm³;
- Suitable for tank and pipe applications;

• Direct density or concentration reading in engineering units such as: g/cm3, Kg/m3, Specific Gravity, °Brix, °Baume, °Plato, °INPM, °GL, °API (DT302 and DT303), % Solids, % Concentration, etc.

- Suitable for dynamic and static liquids;
- Factory calibration and Self calibration;
- Extensive library and function blocks execution capacity
- Advanced diagnostics;
- Supported by DD, EDDL and FDT/DTM;
- The control strategy is built from direct instantiation and deletion of function blocks;
- Configuration, monitoring and remote diagnosis through Smar and other manufacturers tools;
- Density, Concentration and Temperature in three Analog Input blocks;
- Easy maintenance;
- Three technology options: HART[®], FOUNDATION[™] fieldbus, and PROFIBUS PA.

HART[®] - 4 to 20 mA

- Multidrop operation mode;
- Supports DTM and EDDL.

FOUNDATION[™] fieldbus

- 17 different types of function blocks for control strategies and advanced diagnostics;
- Up to 20 function blocks;
- Two analog inputs: density and concentration or temperature;
- Execution of up to 31 external links (19 Publisher and 12 Subscriber);
- 12 mA consumption;
- Dynamic block instantiation improves interchangeability;
- FieldComm Group registered and ITK approved;
- MVC (Multivariable Container) enabled.

PROFIBUS PA

- 12mA consumption;
- Three Function blocks for analog inputs: density, concentration and temperature;
- Configuration performed with ProfibusView by Smar or Simatic PDM;
- Supports DTM and EDDL;
- Profile 3.0 improves interchangeability.












The DT300 Intelligent Density Transmitter is an instrument developed for the continuous, online measurement of liquid density and concentration, directly in the industrial process.

Its pioneer technology consists of a capacitive type differential pressure sensor coupled to a pair of pressure repeaters immersed in the process. A temperature sensor located between the two pressure repeaters is used to compensate the temperature variations in the process fluid.

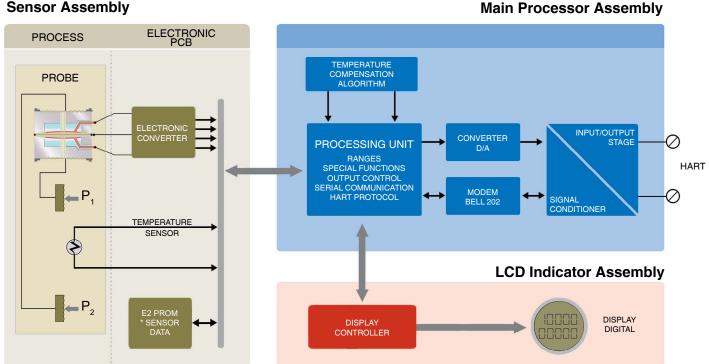
A dedicated software, by means of an algorithm, calculates the fluid density.

Depending on the industrial process, density may be expressed in g/cm³, Kg/m³, Ib/ft³, Specific Gravity, Brix degree, Gay-Lussac degree, Baumé degree, Plato degree, INPM degree, API degree (DT302 and DT303), Solids %, Concentration %, etc.

Designed for process control applications, these 2-wire transmitters generate a signal proportional to the concentration/density. Digital communication for remote calibration and monitoring is also provided.



Block Diagram



Sensor Assembly





The DT30X is available in three models:

- DT30XI (Industrial Model) for general purpose;
- DT30XS (Sanitary Model) for food and other applications where sanitary connections are required.
- DT30XM (Submerged Model) mounting on the top of tank.

On models I and S, two types of mounting are available: top mounting (straight type) and side mounting (curved type) and in the M model only the straight type.

Installation may be done either in open or pressurized tanks, or directly in pipes since the DT300 is suitable for dynamic and static fluids.

The Sanitary model uses a Tri-Clamp connection to allow a quick and easy connection and disconnection from the process. The wetted surface finish is polished and then is free of crevices where food or bacteria can be collected.

Applications

• Sugar and Alcohol Processing Plants:

Brix of the sugarcane juice, brix of the must, brix of the syrup, brix of the molasses, brix of the solved juice, calcium solution of the Baumé, interface level of the hexane cycle, lime density, INPM degree of the hydrated alcohol, INPM degree of the anhydrid alcohol, etc.

• Dairy Product Industries:

Condensed milk, Lactose, Yogurt, Cream cheeses, Lactic Acids, etc.

Food Industry:

Vegetable oils, miscellaneous extractions, fruit syrup, starch dilution, glucose, jams, jellies, sweets, honey, tomato pulp, citrus juices, etc.

• Pulp and Paper Industries:

Black liquor, green liquor, white liquor, red liquor, caustic soda concentration, ash dilution, talc dilution, pulp dilution, ink concentration, potassium hydroxide, etc.

• Beverage Industry:

Beer (Plato degree in the fermentation process) Soft Drinks (brix of the liquid sugar, etc.), liquors, wines, soluble coffee, malt, tequila, etc.

Chemical Industry:

Acids, concentration/mixture, caustic soda, glycol, salt solution, detergent, toluene, urea, potassium, etc.

• Mining Slurries:

Mineral pulp, extraction of thins, flotation, thickening, acid concentration, starch dilution, scrapers, lime mud.

• Petrochemical Industry:

Gas washing water, lubricant oils, aromatic extraction, fuel oils, gasoline, kerosene, water/oil interface level.





DT300 Series are available in three different technologies: HART[®] (DT301), FOUNDATION[™] fieldbus (DT302) and PROFIBUS PA (DT303). These instruments can be configured with Smar software and other manufacturers' configuration tools.

Local adjustment is available in DT302 and DT303. For these models is possible to configure concentration adjust, self-calibration, direct density or concentration reading in engineering units and other control functions using the magnetic screwdriver. Smar has developed AssetView, which is a user-friendly Web Tool that can be accessed anywhere and anytime using an Internet browser. It is designed for management and diagnostics of field devices to ensure reactive, preventive, predictive and proactive maintenance.

HART[®] - DT301

DT301 (HART[®] protocol) can be configured by configuration tools based on DD (Device Description) or DTM (Device Type Manager), such as AMS[™], FieldCare[™], PACTware[™], HHT275 and HHT375, PRM Device Viewer, and DevComDroid.

For DT301 management and diagnostics, AssetView ensures continuous information monitoring.

FOUNDATION[™] fieldbus - DT302

DT302 utilizes the FOUNDATION[™] fieldbus H1 protocol, an open technology that allows any H1 enabled configuration tool to configure this device.

System302 is the system used to configure, maintain and operate the field devices.

Configuration tools such as AMS[™] and HHT375 can configure DT302 devices. DD (Device Description) and CF (Capability File) files can be downloaded at either the Smar or FOUNDATION[™] fieldbus website.

DT302 supports complex strategies configurations due to the high capacity and variety of dynamic instantiable function blocks.

Seventeen different types of function blocks are supported, and up to 20 function blocks can be running

simultaneously.

Maintenance procedures with AssetView diagnostics and status information from FOUNDATION[™] fieldbus result in a safer plant with longer availability.

DT300 Series

14	8	S	~	\oplus	
CALIBRATION	CONFIGURATION	DIAGNOSTIC	IDENTIFICATION	MONIT	
DIAGNOSTIC	ŧ		Manufactu Device Tyj Device Ta	oe:	SMAR DT301 DT-8
		Device Statu:	i.		
Pasar Up Davis Malancown Local Vermes Fallen Local Vermes Fallen Local Server Local Server Local Server Local Server			Analog Output Saturate by Out of Linett Temperature Out of Line Output Current Fived	đ	

PROFIBUS PA - DT303

DT303 (PROFIBUS PA protocol) can be configured using ProfibusView or Simatic PDM and by the FDT (Field Device Tool) and DTM (Device Type Manager) concept tools, such as FieldCare[™] and PACTware[™]. It can also be integrated by any PROFIBUS System using the GSD file.

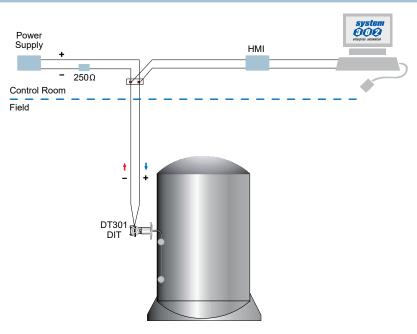
PROFIBUS PA also has quality and diagnostic information, improving plant management and maintenance.

# Transducer # Analog input # Calterator # Analog input	Online Parameterize	s≓ identitio s≓ Display	smar	DT303 Online Parame	acos acterize
Fransducer Block - Scales / U	nits		v ⁴ Transducer (∓) v ⁴ Callor v ⁴ Analog Input v ⁴ Transducer Sin.	afon ⊞⊢s4 Set/Call	bration v ^a Identification v ^a Display
Scale of Pressure Value Upper [EU(100%)] 0128,00	Scale of Output Value Upper [EU(100%)] 100,00				La constant
		<u> </u>	Analog Input 1 - Basic Setti	Scale of Input ¥	Analog Input 2 Analog Input 3
Upper [EU(100%)]	Upper [EU(100%)] [100,00 Lower [EU(0%)] [0,00			Scale of Input V	Analog Input 3
Upper [EU(100%)] 0126,00 Lower [EU(0%)] 0128,00 Link 00000 0128,00 mmH20 (60*F)	Upper [EU(100%)] [100,00 Lower [EU(0%)] [0,00 Unit [doptrin		Node Block Target AUTO	Scale of Input V Upper [EU(100%)] Lower [EU(0%)] Scale of Output	Analog Input 3

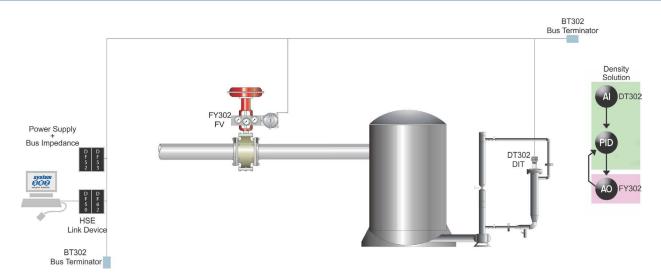




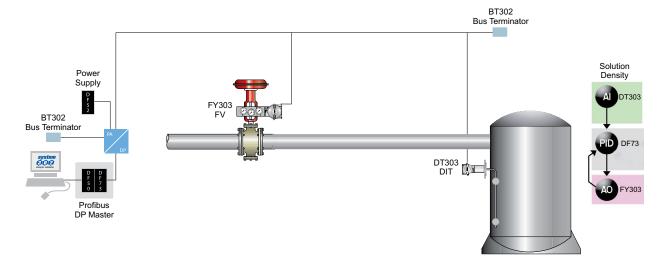
HART® - DT301



FOUNDATION[™] fieldbus - DT302



PROFIBUS - DT303





Functional Specifications

Output and Communication	HART [®] : Two-wire, 4-20 mA with super-imposed digital communication (HART [®] Protocol).
Protocol	FOUNDATION [™] fieldbus and PROFIBUS PA: Digital only. Complies with IEC 61158-2:2000 (H1): 31.25 kbit/s voltage mode, bus powered.
Power Supply/ Current Consumption	HART [®] : 12 to 45 Vdc. FOUNDATION [™] fieldbus and PROFIBUS PA: Bus powered: 9 to 32 Vdc. Quiescent current consumption: 12 mA.
Indicator	4 ¹ / ₂ -digit numerical and 5-character alphanumerical LCD indicator (optional).
Hazardous Area Certifications	 HART®, FOUNDATION[™] fieldbus and PROFIBUS PA: INMETRO certification (CEPEL), FM, ATEX, and IECEX (Nemko-Presafe and Dekra-Exam) for intrinsically safe and explosion proof, INMETRO (CEPEL) and FM for dust ignition proof. FOUNDATION[™] fieldbus and PROFIBUS PA: FISCO Field Device Ex ia IIC T4 FNICO Field Device Ex n1 IIC T4
Zero and Span Adjustments	Noninteractive, via digital communication or local adjustment (only FOUNDATION [™] fieldbus and PROFIBUS PA).
	Detailed diagnostics through communication for all protocols. HART [®] : In case of sensor or circuit failure, the self diagnostics drives the output to 3.6 or 21.0 mA,
Failure Alarm (Diagnostics)	according to the user's choice. FOUNDATION[™] fieldbus: For sensor circuit failures, events are generated and status is sent to link outputs. Detailed diagnostics are available in the contained parameters. PROFIBUS PA: For sensor or circuit failures, status is sent to output parameters. Detailed diagnostics are available in the contained parameters.
Temperature Limits	Ambient: -40 to 85 °C (-40 to 185 °F) Process: -20 to 150 °C (-04 to 302 °F) Storage: -40 to 100 °C (-40 to 212 °F) Digital Display: -10 to 60 °C (14 to 140 °F)
Turn-on Time	HART [®] : Performs within specifications in less than 5 seconds after power is applied to the transmitter. FOUNDATION [™] fieldbus and PROFIBUS PA: Performs within specifications in less than 10 seconds after power is applied to the transmitter.
Configuration	HART [®] : By digital communication (HART [®] protocol) using the configuration software. It can also be configured using DD and FDT/DTM tools. FOUNDATION [™] fieldbus and PROFIBUS PA: Basic configuration may be done using the local adjustment magnetic tool if device is fitted with display. Complete configuration is possible using configuration tools.
Static Pressure Limit	7 MPa (70 kgf/cm²) (1015 psi).
Humidity Limits	0 to 100% RH.
Damping Adjustment	0 to 32 seconds in addition to intrinsic sensor response time (0.2 s) via digital communication.





Performance Specifications

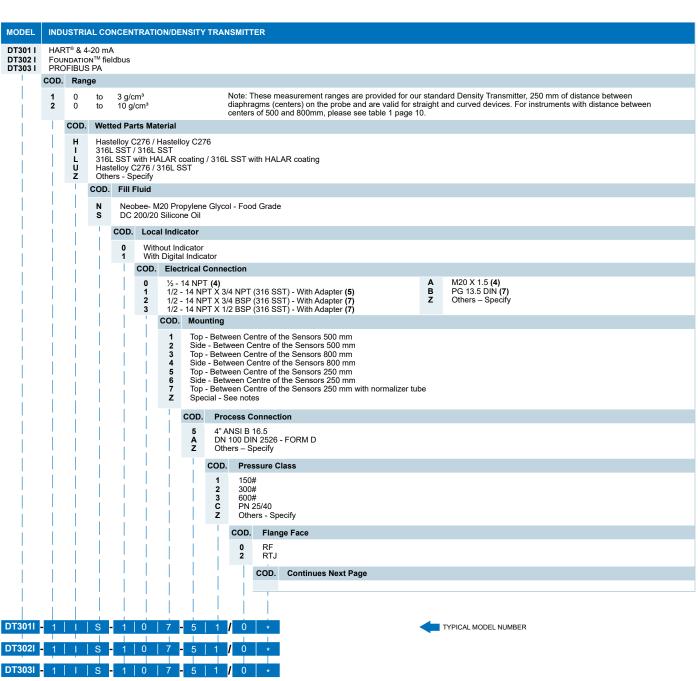
Reference Conditions	Temperature of 25 °C (77 °F), atmospheric pressure, power supply of 24 Vdc, silicone oil fill fluid, isolating diaphragms in 316L SST and digital trim equal to lower and upper range values.
Accuracy	For range 1: ±0.0004 g/cm³ (±0.1 °Bx) For range 2: ±0.0007 g/cm³ Linearity, hysteresis and repeatability effects are included.
Stability (for 3 months)	For range 1: 0.021 x 10 ⁻³ g/cm ³ For range 2: 0.083 x 10 ⁻³ g/cm ³
Ambient Temperature Effect (per 10 °C)	For range 1: 0.003 x 10 ⁻³ g/cm ³ For range 2: 0.013 x 10 ⁻³ g/cm ³
Static Pressure Effect	Zero Static Pressure For range 1: 0.001 x 10 ⁻³ g/cm ³ For range 2: 0.004 x 10 ⁻³ g/cm ³
Power Supply Effect	± 0.005% of calibrated span per volt.
Mounting Position Effect	It can be eliminated after installation.
Electro-Magnetic Interference Effect	Designed to comply with IEC 61326-1, IEC 61326-2-3 , IEC 61000-6-4 and IEC 61000-6-2.

Physical Specifications

1/2 - 14 NPT M20 X 1.5 PG 13.5 DIN
Industrial Model: AISI316L Stainless Steel Flange, in accordance with ASME B16.5 or EN1092-1 (Former DIN2526) Sanitary Model: AISI316L Stainless Steel Triclamp (Clamp 304/ Nut 316L)
Isolating Diaphragms: 316L SST or Hastelloy C276. Wetted O-Rings (For Sanitary Model): Buna N, Viton™ or Teflon™.
Electronic Housing: Injected aluminum with polyester painting or 316 SST. Complies with NEMA 4X, IP66/68 W. Fill Fluid: Silicone (DC200/20), Neobee M20 Propylene Glycol. Cover O-Rings: Buna N. Identification Plate: 316 SST.
Side or top mounted.
9 kg (20 lb) – Sanitary Model. 12 kg (26 lb) – Industrial Model.

Viton and Teflon are trademarks of E. I. DuPont de Nemours & Co. HART[®] is a trademark of FieldComm Group. Foundation is a trademark of FieldComm Group. Profibus is a trademark of Profibus International. This product is protected by US patent numbers 6,234,019 and D439,855.





* Leave it blank for no optional items.



DT300 Series



							TRANC		in (con	TINUATI					
			fication												
	11 14 15 16 17 10	EXAN CEPE Witho EXAN	I: EX-IA L: EX-D ut Certif I, EX-IA), EX-IA fication	O: ÉX-D (INMET - MININ(RO - GA	- GAS) AS)								
		COD.	Housi	ing Mat	erial (1)	(2)									
		H0 H1 H2 H3 H4	 Aluminum (IP/Type) 1316 SST (IP/Type) Aluminum for Saline Atmosphere (IPW/TypeX) (3) 316 SST for Saline Atmosphere (IPW/TypeX) (3) 												
			COD.		al (See		()pox)	(0)							
			Z0 ZZ		oplicable	-									
	Í.			COD.	Tag P	ate									
				J0 J1	With T Blank	ag									
					COD.	Displa	ay Unit								
					Y2 Y3 Y4 Y5 Y6 YU	1: Terr 2: Cur 2: Der 2: Terr	rent – I (nsity/Comperature er's Spector Painti Gray M Safety Black Withou	e (°C) (mA) ncentra e (°C) cificatio i ng Munsell v Blue E	N 6.5 P Epoxy – I Epoxy – <i>F</i> ter ting	. Unit) olyester mmersio	n Condition-Petrobras N1021 ric Zone - Petrobras N1021				
						- i	COD.	Man	ufacturir	ng Stand	lard				
	i						S0	Sma	r						
								COD.		-	nickness				
	1			i				N0	Stand		Strongthoning				
									R0 R1	Standa	e Strengthening ard robe strengthening				
	i									COD.	Mounting Position				
				Ì				i.		E0 E1	Standard Reverse position				
						Ì				i					
01I-1IS-107-510	/ 16	H0	Z0	J0	Y5	P0	S0	N0	R0	E0					
02I-1IS-107-510	/ 16	H0	Z0	J0	Y5	P0	S0	N0	R0	E0	TYPICAL MODEL NUMBER				
	1 16	H0	Z0	J0	Y5		P0 S0 N0 R0 E0								

Notes

(1) IPX8 tested in 10 meters of water column for 24 hours.(2) Ingress Protection:

Product	CEPEL	NEMKO / EXAM	FM
DT30X	IP66/68/W	IP66/68/W	Type 4X/6
DISON	1F00/06/W	IF00/08/W	Type 47/0

(3) IPW / TypeX tested for 200 hours according to NBR 8094 / ASTM B 117 standard.

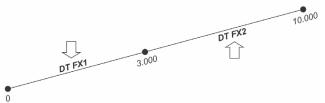
(4) Certification Ex d for FM / ATEX /INMETRO.

(5) Certification Ex d for INMETRO.

(6) Only for DT301.

(7) Options not certified for Explosive Atmosphere.

Table 1										
Dimensions between	Limit Values									
diaphragms (centers) mm	Measuring range fx1	Measuring range fx2 (kg/m3)								
(mm)	(kg/m3)									
250	0 - 3000	0 - 10000								
500	0 - 2000	0 - 10000								
800	unavailable	350 - 7000								







_		FIBUS	ı™ fielo PA	Ibus														
	COD.	Rang	e															
	1 2	0 0	to to															
		COD.	Diaphragm Material / Probe															
		l U		LSST / 316LSST elloy C276/ 316LSST														
			COD.	Fill F	luid													
			N S	Neo DC :	bee- I 200/2	M20 F 0 Silic	ropyl one (ene (Dil	Glycol	- Food	Grade							
			i.	COD.	Lo	cal Ind	dicate	or										
	i			0 1		thout th Dig			or									
	i				COL	D. El	ectric	al C	onnec	tion								
					0 1 2 3	1/ 1/	2 - 14	1 NP 1 NP	Τ̈́ Χ́ 3/4 Γ Χ 3/4	BSP	316SST	É-Wit	ith Adapt h Adapte ith Adapt	er (7)			A B	M20 X 1.5 (4) PG 13.5 DIN (7)
	i i					со			nting			,		(-)				
	ì					1		Top - Between Centre of the Sensors 500 mm Side - Between Centre of the Sensors 500 mm										
						2 3 4		Тор	 Betw 	een C	entre o	f the	Sensors	250 mm 250 mm s 250 mm				
			Ì		-i		С	OD.			onnecti							
					i			Ы К			4" 300# ad Diam		9 RD120	-4				
				i.		i			COD.			ings l	Material					
									B V T	Bun Vito Tefle	n							
	i									COD	Tank	Adap	ter					
		Ì								0 2 3 4 5	Curv Curv Curv	ed DT ed DT ed DT	30XS wi 30XS wi 30XS wi	th adapter f th adapter f	or 0.5M < D	k < 3.8M tank		
			i		-i	i		i.			COD.	Tri-0	Clamp					
					i			i.		i	0 1	Wit Wit	nout Tri-c n Tri-clar	lamp np in 304 S	ST			
					÷			ì		i.		сор		nues Next				
								ì		- i								
s -	1		Ν	- 1	0	2	-	J	В	0	1	*		TYPICAL	MODEL NUME	BER		

* Leave it blank for no optional items.





MODEL	SA	NITARY		ENTRA	TION/DE	NSITY	TRANSI	MITTER (CONTINUATION)			
	COD.	Ident	tificatio	n Plate							
	11 14 15 16 17 10	EXAN CEPE Witho EXAN	M: EX-IA EL: EX-I out Certi M, EX-IA	S, NI, DI (USA) (6) X-IA; NEMKO: EX-D (ATEX - GAS) EX-D, EX-IA (INMETRO - GAS) Zertification X-IA (ATEX - MINING) Combustible dust)							
		COD.		ing Mat	• •	(2)					
		H0 H1 H2 H3 H4	 316 SST (IPType)² Aluminum for Saline Atmosphere (3) (IPW/TypeX) 316 SST for Saline Atmosphere (3) (IPW/TypeX) 								
			COD.		al (See i						
			Z0 ZZ	Not a See n	oplicable otes						
				COD.	Tag Pl	ate					
				J0 J1	With T Blank	ag					
					COD.	Displa	ay Unit				
					Y0 Y2 YU	Percer 1: Den 2: Use		centration (Eng. Unit) ification			
		i.				COD.	Painti	ng			
						P0 Gray Munsell N 6.5 Polyester P1 Safety Blue Epoxy – Immersion Condition-Petrobras N1021 P2 Safety Blue Epoxy – Atmospheric Zone - Petrobras N1021 P3 Black Polyester P8 Without Painting P9 Blue Safety Epoxy					
					i i		COD.	Manufacturing Standard			
					S0 Smar						
							i.				
	<u> </u>						_				
DT301S-1IN-102-JB11	16	H0	Z0	JO	Y2	P0	S0				
DT302S-1IN-102-JB11		H0	Z0	J0	Y2	P0	S0				
DT303S-1IN-102-JB11	16	H0	Z0	J0	Y2	P0	S0				

* Leave it blank for no optional items.

Notes

(1) IPX8 tested in 10 meters of water column for 24 hours.

(2) Ingress Pro	otection:	
	Product	CEPEL	NEMKO / EXAM

FM DT30X IP66/68/W IP66/68/W Type 4X/6

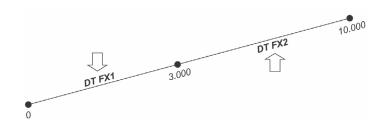
(3) IPW / TypeX tested for 200 hours according to NBR 8094 / ASTM B 117 standard.

(5) Certification Ex d for INMETRO.. (6) Only for DT301

(7) Options not certified for Explosive Atmosphere.

(4) Certification Ex d for FM / ATEX / INMETRO.


	Table 1						
Dimensione between	Limit Values						
Dimensions between diaphragms (centers) mm	Measuring range fx1	Measuring range fx2					
(mm)	(kg/m3)	(kg/m3)					
250	0 - 3000	0 - 10000					
500	0 - 2000	0 - 10000					





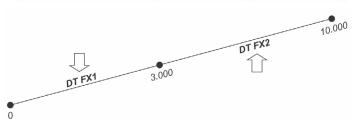


MODEL DT301M SUBMERSIBLE CONCENTRATION/DENSITY TRANSMITTER COD. Range Note: These measurement ranges are provided for our standard Density Transmitter, 250 mm of distance between diaphragms (centers) on the probe and are valid for straight and curved devices. For instruments with distance between centers of 500mm, please see table 1 on this page. 3 g/cm³ 10 g/cm³ 0 0 1 2 to to COD. Diaphragm Material н Hastelloy C276 COD. Probe Material 316L SST Т COD. Mounting 250 mm 500 mm 1 2 COD. Fill Fluid Silicone Oil DC 200/20 s COD. Normalizer Tube Without Tube With 304 SST Tube 0 1 COD. Rod Type 316 SST Tubular Rod Flanged Hose 1 2 COD. Rod Length 1m 12345678 2m 3m 4m 5m 6m 7m 8m COD. Power Supply Cable Length 1 2 10m 15m DT301M -TYPICAL MODEL NUMBER н



TYPICAL MODEL NUMBER

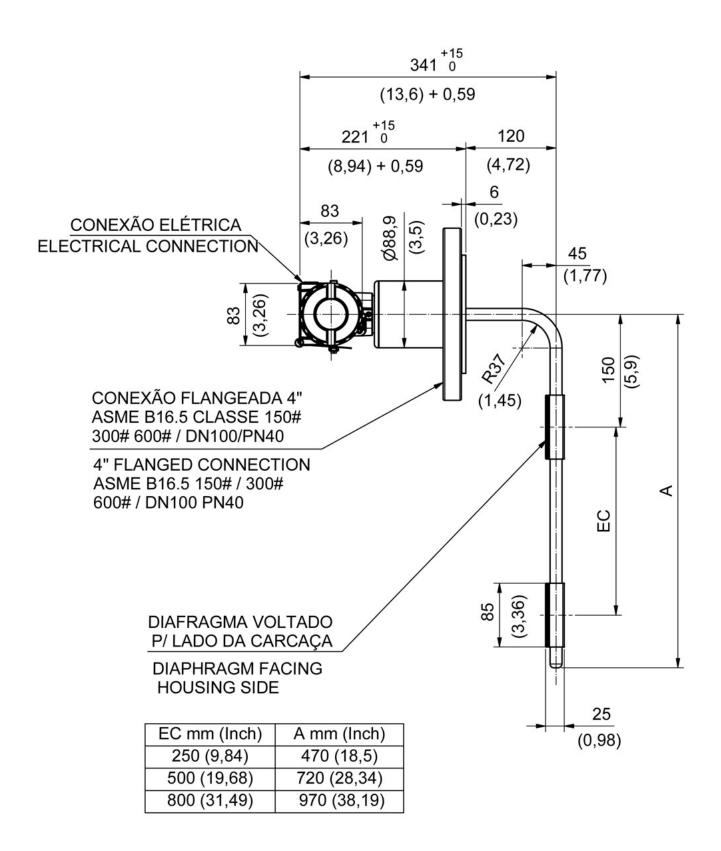
	Table 1	
Dimensions between diaphragms (centers) mm	Limit Values	
	Measuring range fx1	Measuring range fx2
(mm)	(kg/m3)	(kg/m3)
250	0 - 3000	0 - 10000
500	0 - 2000	0 - 10000







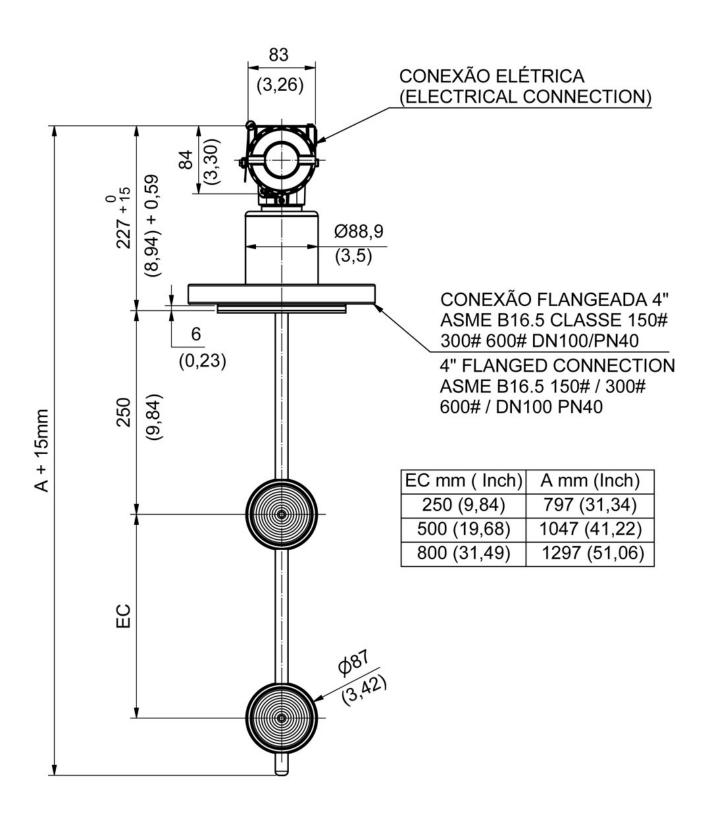
Industrial Model - Curved







Industrial Model - Straight

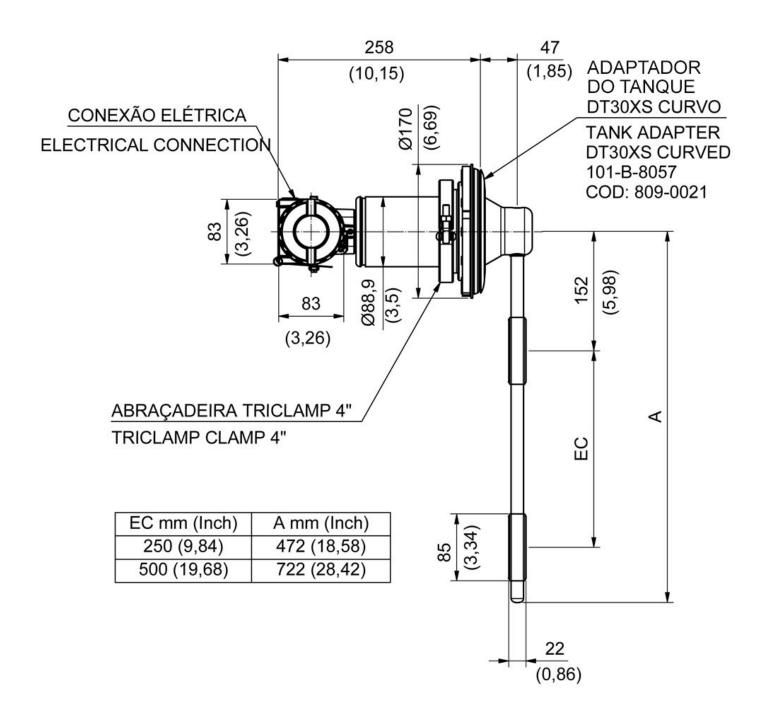


Dimensions in millimeters (inches)





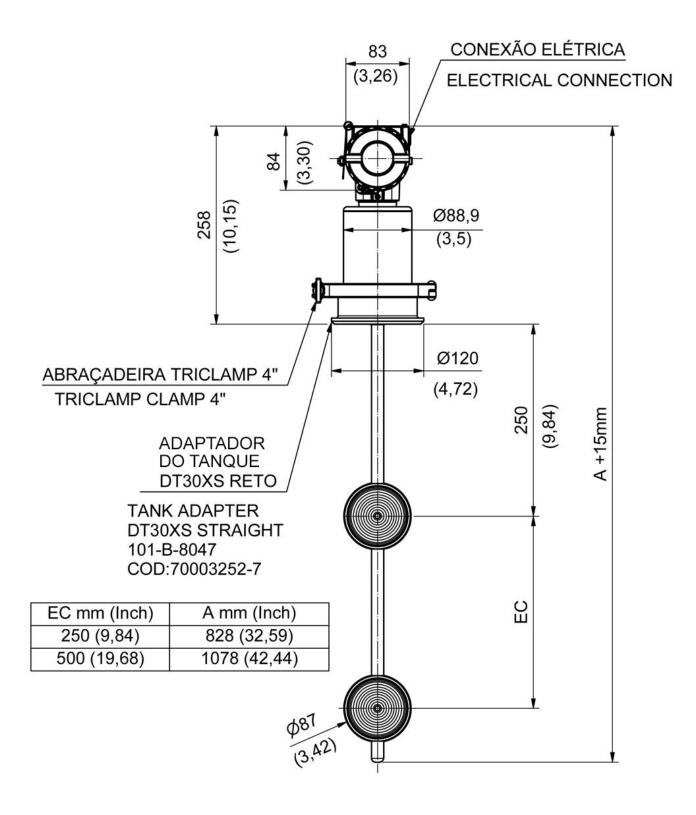
Sanitary Model - Curved







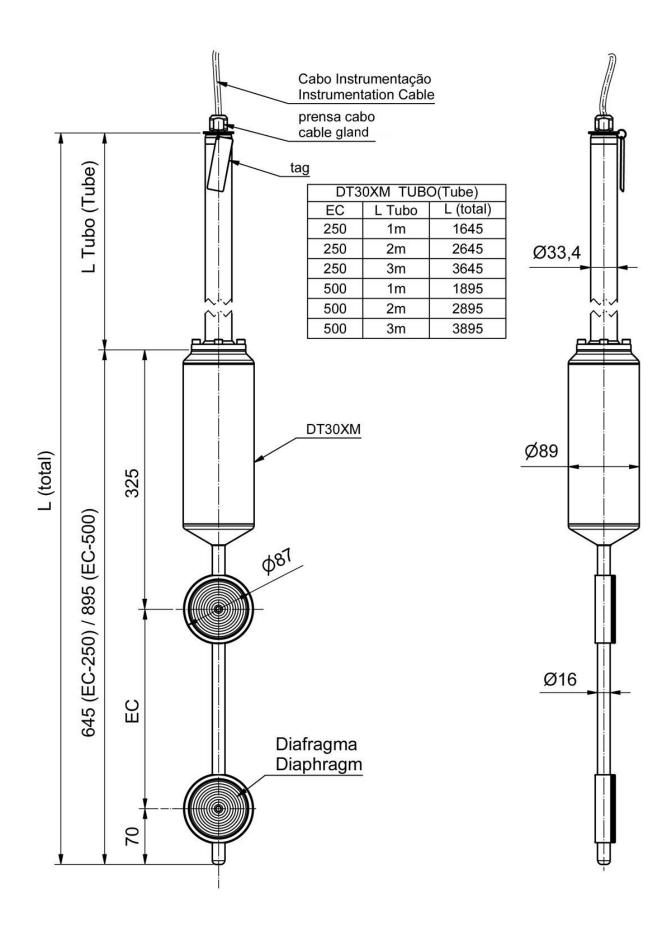
Sanitary Model - Straight







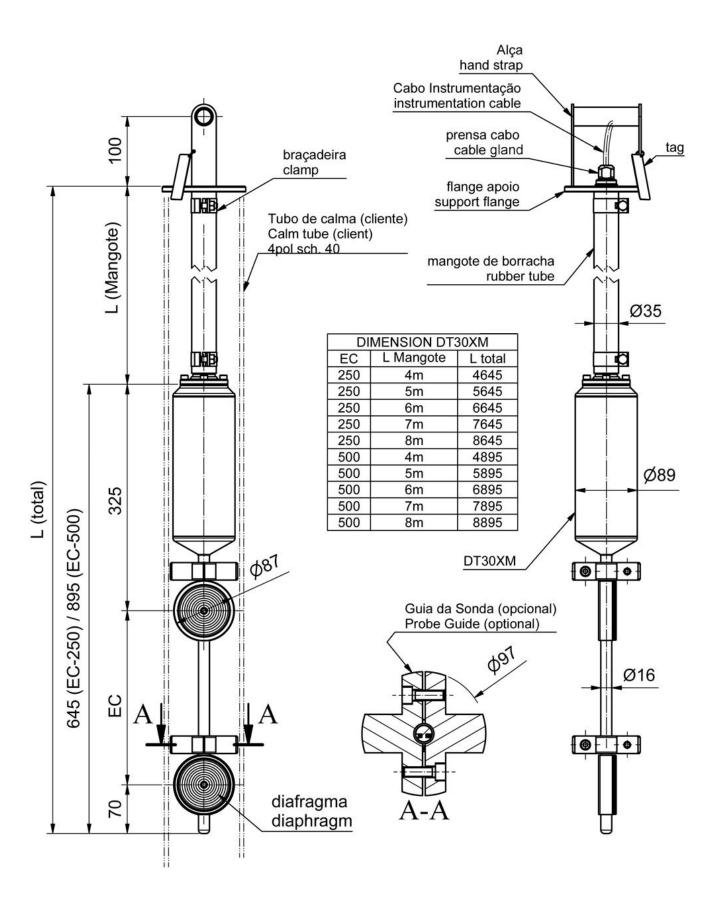
Submersible Model - SST Tubular Rod







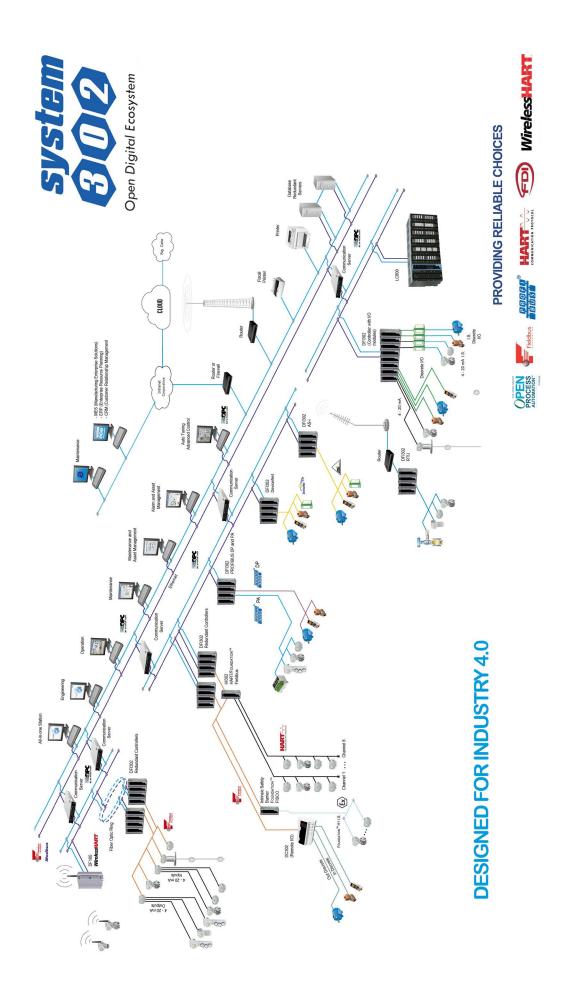
Submersible Model - Hose Rod



Dimensions in millimeters (inches)











Transmitter for density and concentration







Rua Dr. Antônio Furlan Junior, 1028 - Sertãozinho, SP - CEP: 14170-480 insales@smar.com.br | +55 (16) 3946-3599 | www.smar.com



© Copyright 2024, Nova Smar S/A. All rights reserved. March 2024. Specifications and information are subject to change. Updated addresses are available on our website.